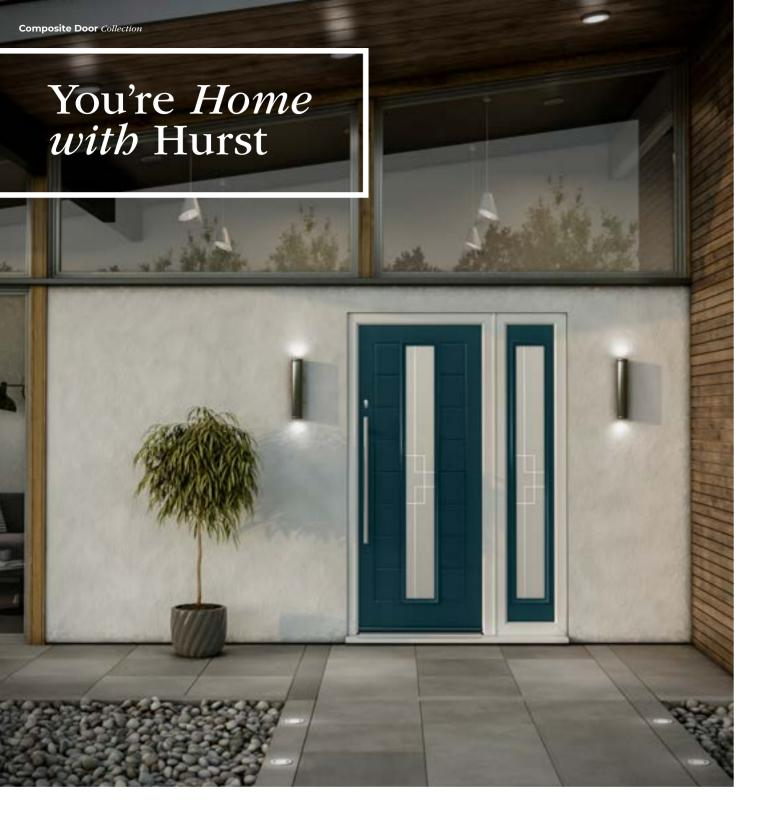
Hurst





Make a great first impression with a beautifully designed and high quality composite door. The door of choice amongst homeowners worldwide for 25 years. The Composite Collection provides you with an entrance door that not only looks exquisite but is also durable and robust. With such a wide choice of door styles, glazing designs, colours and hardware options to choose from, you're sure to find the perfect door for your home.

Why
Choose a
Composite
Door?




Choose *Your Door*Style









Choose *Your*Options







Maintain Your Door



Composite Door Collection **Composite Door** Collection

Composite Door Benefits

Our composite door is a breakthrough in door technology, combining proven levels of high security with stunning aesthetics. Quite simply, it's a door with superior strength and style.



Exceptionally Durable

The high impact Glass Reinforced Polyester (GRP) skin offers exceptional durability and will maintain its appearance against everyday knocks and scratches. Unlike other doors, they don't warp, split or twist.



Simply Stunning

To complement your home, every door is designed with symmetry and balance in mind. Using modern technology, the detailed embossed woodgrain finish, developed from oak tree grain, creates a beautifully authentic appearance.



Low Maintenance

Thanks to its waterresistant coating, there is no need to repaint or varnish your door; a quick and easy wipe with a damp and dust-free cloth will keep your door looking brand new. For further details see page 46.



Safe and Secure

Holding the highest accreditations for quality and security, you can have peace of mind that the door construction - with its rigid polymer subframe, high density CFC-free polyurethane foam core, integral security board and high impact GRP skin will keep your property safe and secure.



High Security Locking Systems

All our composite doors are enhanced with an insurance approved high security multipoint locking system as standard, ensuring your family and home are fully protected. See page 43 for further details.



Manufactured to the Highest Standards


Our doors are CE marked and fully accredited to meet the criteria of BS:EN 6375, PAS 24:2016 for weather and security performance certification, Q-mark for enhanced security as well as Secured by Design, a police initiative backed by the Home Office Crime Prevention Unit.













Excellent Insulation

19% more thermally efficient than a 48mm solid timber core composite door, you can be assured vour door is keeping the warmth in and the cold out, thereby saving money and reducing emissions. In addition, with such excellent insulation properties, outside noise will be kept to a minimum



Excellent Weatherproofing

Designed with water resistant polymer composite rails to protect the core, your Glass Reinforced Polyester (GRP) skin door won't suffer from water ingress which can result in skin delamination and other functional problems of some lesser products.









Composite Door Collection Composite Door Collection

Door Collections

Our featured Classic, Cottage and Contemporary Bohemia collections all offer something unique and are available in a variety of colours and styles to suit any home.



08

Classic Collection



Composite Page 09



Composite Crown
NEW
Page 11



Composite Half Page 13



Half Georgian



Composite Half Arched Page 13



Composite Half Arched Georgian



Half Moon Page 15



Composite Half Moon Three Page 15



Composite Six/Two

Six Solid



Composite Six/Four Page 17



18

Cottage Collection



Cottage Solid



Cottage Small Rectangle Page 19



Cottage Three Rectangles Page 19



Cottage Four Rectangles Page 19

Bohemia

Eclipse



Cottage Rectangle Page 19



Rustic Cottage Solid Page 21



Rustic Cottage Rectangle Page 21



Composite

Page 15

Half Moonray

Rustic Cottage Diamond Page 21

Rectangle



Stable Diamond Stable Rectangle



Stable Small Rectangle Page 21



22

Contemporary Bohemia Collection



Bohemia Long Rectangle Page 23



Bohemia Three Rectangles Page 23



Bohemia Four Rectangles



Bohemia Mid



Bohemia Twin



Select Solid




Select Wishbone Solid Select Long

Where the door style allows, some glazing options can be aligned left or right as well as centrally. Please ask for more details.

Classic Collection

A range of versatile styles to suit any property that bring classic designs into the modern day and add a touch of style and sophistication to your home.





Composite Four

Colour Black
Glass Platinum Elegance
Furniture Chrome



Composite Four

Colour Premium Dusty Grey Glass Prairie Zinc Furniture Chrome



Composite Four

Colour Chartwell Green Glass Murano Green Furniture Chrome





Composite Four

Colour Premium Pastel Blue Glass Monza Furniture Chrome



Composite Four

Colour Premium Peacock Blue Glass Dorchester Green Furniture Chrome



Composite Four

Colour Premium Cream
Glass Platinum Diamond
Furniture Chrome

Our Composite Four range is available with the following glazing cassette design options:



Edwardia



udor



Standard







Classic Collection

Composite Crown

A favourite of the Edwardian era and still going strong today, the timeless design of the Crown with its distinguishable top quarter glazed panel, is perfectly positioned to brighten the darkest of hallways.







Composite Crown

Colour Premium Purple Violet Glass Sandblasted Clear Number Furniture Chrome



Composite Crown

Colour Green
Glass Resin Fleur
Furniture Chrome



Composite Crown

Colour Blue Glass Kara Brass Furniture Gold



Composite Crown

Colour Premium Traffic Blue Glass Fusion Jewel Blue Furniture Chrome



Composite Crown

Colour Premium Silk Grey Glass Cotswold Furniture Chrome



Composite Crown


Colour Premium Sand Yellow Glass Monza Furniture Chrome











Composite Half

With its large glazed panel, this popular elegant design is ideal for those that want their entrance way to be filled with natural light. Suiting most properties, this style is a great choice for a front or rear door.





Composite Half Arched

Colour Rosewood Class Kara Brass Furniture Gold



Composite Half Arched

Colour Blue
Glass Platinum Diamond
Furniture Chrome



Composite Half Arched Georgian

Colour Red Glass Minster Furniture Chrome



Composite Half Georgian

Colour Premium Duck Egg Glass Minster Furniture Chrome



Composite Half

Colour Anthracite Grey Glass Lunna Furniture Chrome



Composite Half

Colour White
Glass White Mini Blind
Furniture Chrome



Perfect when added privacy is essential.



Mini-blinds have a simple control mechanism to be raised or tilted with one hand. This system uses a magnetic tab rather than a traditional cord so is completely safe to use around children.



The white mini-blind is enclosed between two panes of glass so never requires painting and is protected from dust and damage. They are a stylish finishing touch to any external door.





Choose
Your Hardware
See page 44



Composite Half Moon

This door offers one or three glazed panels, depending on your needs. Suiting period and modern properties alike, this classic design can be given a modern-day twist by combining it with contemporary glass to make an inviting entrance door.





Composite Half Moon Three Composite Half Moonray

Colour Blue Glass Kara Blue Furniture Chrome



Colour Red Glass Minster Furniture Chrome





Composite Half Moon

Colour Premium Dusty Grey **Glass** Monza Furniture Chrome



Composite Half Moon Three Composite Half Moon

Colour Premium Reed Green Glass Platinum Elegance Furniture Chrome



Colour Premium Silk Grey Glass Sandblasted Clear Number Furniture Chrome



Composite Half Moon Three

Colour Premium Purple Violet **Glass** Murano Purple Furniture Chrome








Classic Collection

Composite Six

Whether featured as a solid door or teamed with either a traditional or modern glass, this elegant, ageless classic will add a touch of style and sophistication to any home. Choose from two glazed panels to provide more privacy, or four glazed panels which will flood your hallway with natural light.







Composite Six Solid

Colour Premium Buttercup Yellow **Furniture** Chrome



Composite Six/Four

Colour Anthracite Grey Glass Prairie Zinc Furniture Chrome



Composite Six/Four

Colour Premium Pastel Blue Glass Trieste Furniture Chrome



Composite Six/Four

Colour White Glass Clarity Zinc Furniture Chrome



Composite Six/Two

Colour Chartwell Green Glass Murano Green Furniture Chrome



Composite Six/Two

Colour Premium Pastel Violet
Glass Simplicity Zinc
Furniture Chrome



Composite Six/Two

Colour Premium Candy Red Glass Platinum Elegance Furniture Chrome










Cottage Collection

Offering a warm and cosy feel, our Cottage Collection doors fit perfectly with any urban or rural home. Providing a rustic charm with the true aesthetics of a wooden door, the collection includes three styles of door leaf: Cottage, Rustic Cottage and Stable Door.





Cottage Solid

Colour Premium Reed Green Furniture Heritage Antique Black



Cottage Small Rectangle

Colour Premium Dusty Grey Glass Scotia Zinc Furniture Heritage Antique Black



Cottage Rectangle

Colour Oak Glass Kara Brass Furniture Gold



Our traditional Cottage leaf features carefully designed grooves that run from the bottom to the top of the door to replicate the authenticity of a traditional, wooden cottage door.

Cottage not available in Chartwell Green or Anthracite Grey unless a Premium colour.



Cottage Four Rectangles

Colour Premium Silk Grey Furniture Heritage Antique Black



Cottage Three Rectangles

Colour Premium Duck Egg **Glass** Platinum Elegance Furniture Heritage Antique Black







Rustic Cottage

The Rustic Cottage style features a border around the grooved pattern of the door, helping to create symmetry and balance.







Rustic Cottage Solid

Colour Anthracite Grey
Furniture Heritage Antique Black



Rustic Cottage Diamond

Colour Premium Powder Blue Glass Bullion Furniture Heritage Antique Black



Rustic Cottage Rectangle

Colour Black Glass Abstract Zinc Furniture Chrome



Rustic Cottage not available in Standard Blue, Red or Green unless a Premium colour.



Stable Rectangle

Colour Red **Glass** Fusion Jewel Red Furniture Heritage Antique Black



Stable Diamond

Colour Oak **Glass** Minster Furniture Heritage Antique Black




Stable Small Rectangle

Colour Premium Putty **Glass** Digital Furniture Heritage Antique Black



Offering style and practicality, the Stable door is constructed specifically with a midrail to form two leaves when it is cut through, allowing the upper leaf of the door to open.

Each leaf is completely surrounded by a rigid subframe providing both security and stability as well as weather protection.





Your Colour See page 28





Contemporary Bohemia Collection

Designed for the modern home, our stunning collection of door styles will make you the envy of your neighbours. Combined with contemporary glasses, bold colours and stainless steel hardware, you can make a real statement for your home.





Bohemia Eclipse

Colour Chartwell Green Glass Brilliance Furniture Contemporary



Bohemia Four Rectangles

Colour Premium Powder Blue Glass Alpine Furniture Contemporary



Bohemia Three Rectangles

Colour White Glass Prairie Zino Furniture Contemporary



for the contemporary home, the Bohemia offers a fresh, modern, flush design that can be combined with architectural hardware and the option of an automatic slam lock. For AV3 lock options see page 43.



Bohemia Long Rectangle

Colour Oak Glass Alpine Furniture Contemporary



Bohemia Mid

Colour Premium Dusty Grey Glass Trieste Furniture Contemporary




Bohemia Twin


Colour Red Glass Kara Red Furniture Contemporary













with its strong European influence, the newly introduced contemporary Select offers a range of distinctive door styles which feature a horizontal or wishbone grooved pattern for a striking, modern effect.





Select Long Rectangle Offset Left

Colour Premium Silk Grey Glass Deco Furniture Contemporary



Select Solid

Colour Blue **Furniture** Contemporary



Select Long Rectangle Offset Left

Colour Black
Glass Alpine
Furniture Contemporary



Select Solid

Colour Premium Duck Egg **Furniture** Contemporary



Select Wishbone Solid

Colour Premium Putty **Furniture** Contemporary



Select Wishbone Solid

Colour Premium Pastel Blue **Furniture** Contemporary



All Select doors only available in premium colours.








Feature Sides

Create an exquisite entrance for your home and complement your door with matching full height Feature Side panels. Available in a wide variety of colours and glasses to suit your chosen door.





Composite Four Side

Colour Chartwell Green Glass Murano Green



Six Side Colour White Glass Clarity Zinc





Cottage

Rectangle Side Colour Red **Glass** Fusion Jewel Red



Feature Sides are not available in Chartwell Green or Anthracite Grey unless a



Bohemia Long Rectangle Side

Colour Oak



Bohemia Mid Side

Colour Premium Dusty Grey



Bohemia Three Rectangles Side

Colour White



Bohemia Four Rectangles Side

Colour Premium Powder Blue





Composite Door Collection **Composite Door** Collection



Whether you are looking to make a statement by making your front door bold and bright or you would prefer something more traditional and demure to go with the style of your home, our Premium Sprayed Colour Service provides a vast array of colours to complement your glass designs and hardware options.

In addition, the outer frame of the door can be supplied in white or can be colour matched to your door or, if you really want your door to stand out, why not choose an alternative colour.

Choose from the extensive RAL range of colours and make your door truly unique.













What's Your Inspiration?

If you want your door to be unique but you're unsure what colour to choose, why not take inspiration from the things you love and that surround you.

It could be the new colour you've painted the hallway or you could be inspired by the colours of your favourite football team, treasured car, cherished coat or even a beloved pet.

Whatever your preference, we have the perfect colour for your door!



Standard

Colours












Standard Plus

Colours









Premium Colours

Buttercup Yellow Pastel Violet RAL 4009 Candy Red RAL 3018 Purple Violet RAL 4007 Sand Yellow Traffic Blue RAL 5017 Pastel Blue RAL 5024 Peacock Blue RAL 5020 Duck Egg RAL 180 80 10 **Powder Blue** Reed Green RAL 6013 Silk Grey RAL 7044 **Putty** RAL 075 80 10 **Dusty Grey** RAL 7037 Cream

Standard Plus and Premium colours are available at an additional cost. Due to the limitations of printing processes, colour illustrations should be used for guidance only.





If you have a totally bespoke design in mind or you would like to personalise your door with your favourite photograph, we can take any image and reproduce it straight onto glass using Direct Digital Glass printing (DDG). Ask for more details!



Door Styles

Glass Designs



glasses available in Tudor and Edwardian door styles (see page 9)





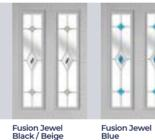




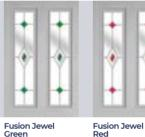


Triple Glazed





































Bohemia Mid Rectangle Page 23






Murano Red























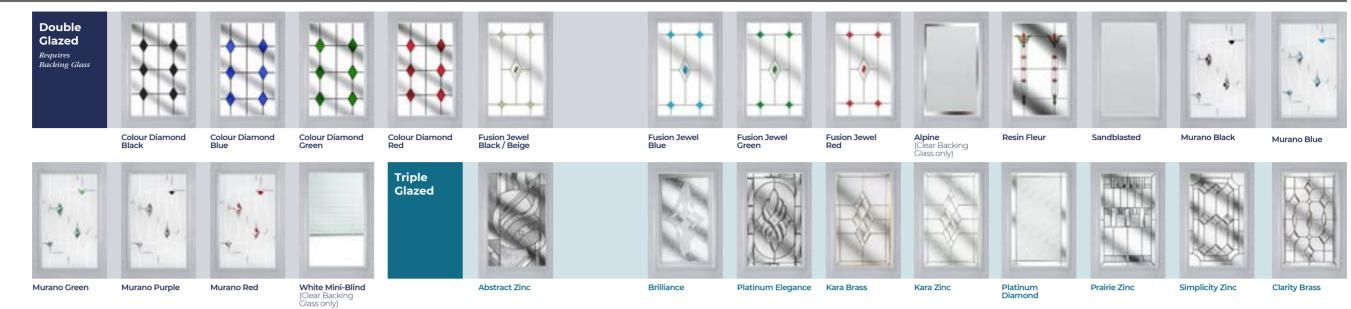
Scotia Zinc

Door Styles

Glass Designs



Composite Half Arched Page 13





Double Glazed






















































Platinum Elegance















Glass **Options**

Door Styles

Glass Designs



Composite Half Moon Page 15



Composite Half Moon Three Page 15



Bohemia Eclipse Page 23










Diamond Blue























Fusion Jewel Black / Beige Fusion Jewel Green Fusion Jewel Red Triple



















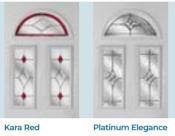




















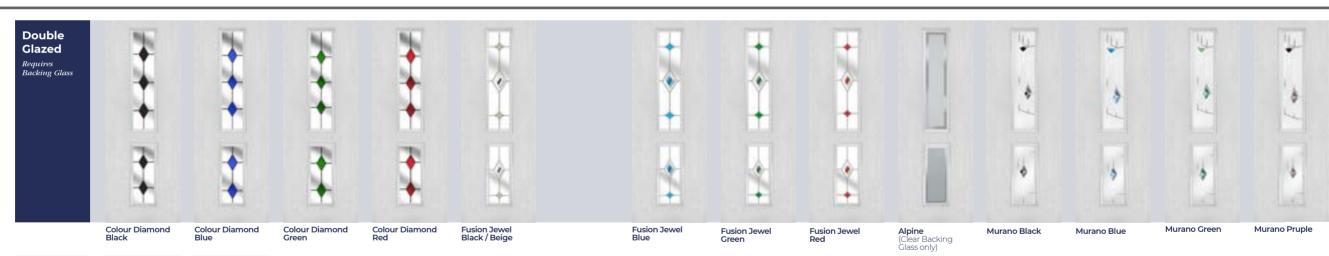
















Glass Options

Door Styles

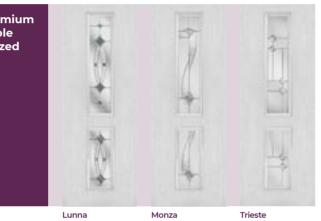
Glass Designs



Bohemia Twin Page 23 Also available as Cottage










Bohemia Long Rectangle Page 23 Also available as Cottage





36 Simplicity Brass Simplicity Zinc

Fusion Jewel

Kara Grey

Fusion Jewel Blue

Kara Green

Glass **Options**

Door Styles

Glass Designs

Double



Cottage Small Rectangle Page 19 Rectangles Page 23 Also available as Bohemia/ Rustic Cottage

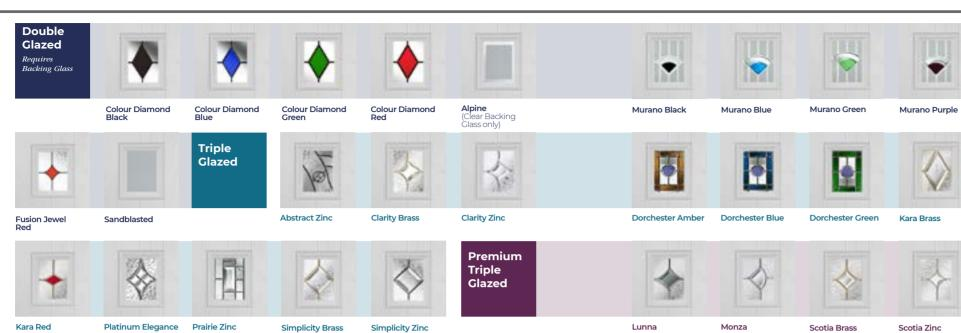










Rectangles Page 23 Also available as Cottage





Composite Six/Two Page 17





7

Fusion Jewel Beige

Kara Blue

Murano Red

Kara Zinc

Glass **Options**

Door Styles

Glass Designs

Double Glazed



Rustic Cottage Rectangle Page 21 Also available as Cottage



Kara Zinc

Colour Diamond Black

Colour Diamond Blue



Colour Diamond Green







Lunna



Fusion Jewel Green



Fusion Jewel Red









Rustic Cottage Diamond Page 21

Stable Diamond Page 21

Double Glazed

Kara Brass







Premium Triple Glazed





Scotia Brass



Scotia Zinc

Triple Glazed



Abstract Zinc



Double Glazed Requires Backing Glass





Sandblasted Fusion Jewel Black / Beige



Fusion Jewel

Fusion Jewel Green



Fusion Jewel Red







Kara Brass







Monza

Composite Crown Page 11

Backing Glasses

Featured here are four of our most popular backing glasses however additional backing glass options are available upon request but may incur an additional lead time and surcharge, please ask for details.













Safe *and* Secure



The majority of break-ins are through the front door. Our doors are able to meet the requirements of Secured by Design and feature the best locking systems to keep your home and family fully protected.



Secured by Design

Secured by Design is a flagship UK police initiative supporting the use of 'designing out crime' through the use of high-quality innovative products and processes.

In order to achieve Secured by Design status, our composite door has been rigorously tested and must adhere to the organisation's strict standards.

Statistics show that when it comes to burglaries in the UK, front doors are the main source of access. Therefore, they need to be made as secure as possible.

Our Secured by Design upgrade meets the national standard for safer homes and is also recognised by most insurance companies.

The Secured by Design standard upgrade includes:

A security cowl if a letterplate is required

A safety chain

A spyhole

Laminated glass if the door is glazed

Secured by Design



Official Police Security Initiative

Locking Systems



Winkhaus TruLock

Doors commonly specified with Lever/Lever and Lever/Pad handles are supplied with a Winkhaus TruLock multi-point locking system as standard.

The lever operated latch system provides instant security and enhanced performance by engaging low friction hook thrust plates, located at the top and bottom of the door, for a smooth, precise operation when the handle lever is lifted. The door is then locked using the key. The lock is positioned halfway up the door.

All of our engineered locking systems meet the requirements of Secured by Design and PAS 24 for enhanced security performance.



AV3 AutoLock

Generally used in conjunction with 'Pull' handles, the AV3 AutoLock 'slam lock' from Winkhaus is an automatic multi-point locking system with independently acting hooks, the first for security and the second for weather tightness to give a secure and draft free door.

By pulling the door closed, the sealing and security hooks are triggered by means of a magnetic release located on the frame and the door is securely locked against uninvited entry. The hooks and latch can easily be retracted manually using a thumb turn, key or door handle which is situated halfway up the door.



AV3 Heritage Lock

Featuring a locking mechanism similar to a traditional round cylinder lock which is usually located two thirds of the way up the door, the AV3 Heritage 'slam lock', is operated automatically as soon as the door is closed.

An external lever handle is not required to operate the locking points and the lock can be opened externally by turning the key. From inside, the door can be opened by a thumb turn, key or door handle. The door is automatically locked when closed from the inside or outside.

Cylinders

Standard Cylinder

Meeting the requirements of Secured by Design and PAS 24, all Composite Collection doors come as standard with a Kitemarked euro cylinder which is combined with a cylinder guard to provide a 3 Star security solution.

Made from hardened steel, the cylinder teamed with cylinder guard is designed to protect against drilling, picking, twisting and bump attacks.

ABS Ultimate Euro Cylinder Option

The ABS Ultimate 3 Star Diamond Cylinder upgrade option meets the requirements of the British Kitemark, TS007 3*, Secured by Design and Sold Secure Diamond testing criteria.

Designed to combat against all known methods of attack on a euro cylinder, the ABS Ultimate has built in "Active Cam" technology with an advanced internal locking system that prevents access to the inner workings of the door bolt if snapped on the outside. The ABS Ultimate by Avocet remains secure after forced entry snapping attacks and, in most cases, will still be operable with the key from the inside.

Given this unprecedented level of security on ABS locks, in the unfortunate event that a burglar was able to gain access to your property by snapping the ABS cylinder, then Avocet will pay £1000* in compensation to the homeowner.

£1000 Security Guarantee

*Terms and conditions apply

42 homeowner. 43

Hardware Options

A beautiful collection of traditional and contemporary hardware accessories to add the perfect finishing touch to your choice of door.

Contemporary Range

Make your door stand out with our range of quality stainless steel door furniture. Choose from various designs, styles, finishes and sizes, that make a stylish contemporary statement for your home.

- Architectural Pull Handles
- Short 800mm
- Medium 1200mm
- Long 1800mm
- Curved Handles (Horizontal / vertical)
- Door Knob
- Escutcheon (With or without finger pull)









Heritage Range

Combine beautifully crafted Heritage hardware in Antique Black with your Classic or Cottage door style for an authentic look.

- Letterplate
- Lever / Lever Handle
- Heritage
- Swan
- Lever / Pad Handle
- Decorative Door Knob
- Bullring Knocker
- Escutcheon (With or without finger pull)



Door Handles


Choose from a selection of high quality handles available as Lever/Lever or Lever/Pad which feature anti-snap cylinder protection.

Lever/Lever Lever/Pad Chrome Chrome Black Black White White Gold Gold Bright Bronze Bright Bronze Graphite Graphite Brushed Stainless Steel* Brushed Stainless Steel* Polished Stainless Steel* Polished Stainless Steel*

Knockers

Urn Knocker (Viewer optional)

Chrome



Scroll Knocker

Chrome

White

Graphite

Bright Bronze

Gold

Polished Stainless Steel*

(Viewer optional) Chrome Black

Slimline Urn Knocker









Hinges

Challenger (Fitted as standard)






SFS (Optional upgrade)



Letterplates



Viewers



Weatherbars

Gold and silver effect weatherbars are fitted as standard. However, a range of weatherbars are available in a variety of colours to complement your chosen door.



*All Stainless Steel Furniture incurs a surcharge.



Hurst

Keep your door looking great for longer

Your new composite door is extremely low maintenance and is very easy to clean. How often will depend on where you live. For instance, a coastal or industrialised location, or near a busy road, may mean cleaning is required a little more often.

We recommend the following to help you get the very best from your composite door:



With a little care and attention, your composite door should continue to look great for years to come!

Cleaning your door

- Wash the door and door frame with warm soapy water and a soft, lint free cloth to remove grime and atmospheric deposits.
- Never use a pressure washer or steam cleaner.
- Stubborn marks on the door frame may need to be tackled with a specialised PVC cleaner but please ensure you read the cleaning guidelines carefully so as to ensure suitability.
- Under no circumstances should you use any solvent based or abrasive cleaners and avoid the use of any adhesives or tack for temporary fixing i.e. For seasonal or other decorations.

Maintaining your door

- Once every six months or so, apply a little light engineering oil (such as 3 in 1 oil) on all moving parts of the lock, cylinder and hinges.
- We also recommend that you help protect your door from possible natural thermal distortion by engaging the locking points by simply pulling up the handle each time you shut the door.





Design Your Door

Style

✓ Colour✓ Glazing

Get a Quote

To create your perfect Hurst Door visit our online door designer at *burstdoors.co.uk*



Enquiries: Call 01482 790790 Visit hurstdoors.co.uk

With reference to product descriptions, colours, styles and features, every effort is made to ensure that the products that we supply correspond as closely as possible to the examples shown in this brochure. Due to the limitations of the photographic and printing processes, colour illustrations should be used as a guide only. Due to a continuous development programme, Hurst Plastics Ltd (Hurst) reserve the right to alter specifications without prior notice. All specifications are correct at the time of going to print. E & OE. This brochure and all content including copy, images and information is the Copyright © of Hurst Plastics Ltd (Hurst) and protected under UK law.